

FEATURES

SERIES H160A

- LOW COST SMD PACKAGE
- 1.6 mm THICKNESS
- FUNDAMENTAL FREQUENCIES TO 70.00 MHz

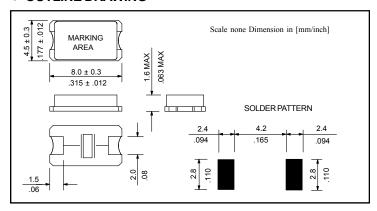
SPECIFICATIONS

OI LOII IOAHOHO							
SERIES	H160A						
FREQUENCY RANGE	12.00 MHz TO 70.00 MHz						
FREQUENCY TOLERANCE AT 25° C*	±100 PPM MAXIMUM (±50 PPM AVAILABLE)						
FREQUENCY STABILITY OVER TEMPERATURE*	±100 PPM MAXIMUM (±50 PPM AVAILABLE)						
OPERATING TEMPERATURE RANGE	-10° C TO +70° C STANDARD -40°C TO +85°C EXTENDED (AVAILABLE)						
STORAGE TEMPERATURE RANGE	-40° C TO +85° C						
AGING	±5 PPM PER YEAR MAXIMUM						
LOAD CAPACITANCE	10 pF TO 32 pF OR SERIES						
SHUNT CAPACITANCE	7 pF MAXIMUM						
DRIVE LEVEL	SEE TABLE 1						
EQUIVALENT SERIES RESISTANCE (ESR)	SEE TABLE 2						
SHOCK RESISTANCE	±5 PPM MAXIMUM 75 cm DROP TEST IN 3 AXES ONTO A HARD SURFACE						
VIBRATION RESISTANCE	FREQUENCY 10 TO 55 Hz AMPLITUDE 1.5 mm FOR 30 MIN IN 3 AXES						
REFLOW CONDITIONS	260° C FOR 10 s MAXIMUM						

TABLE 1								
FREQUENCY RANGE (FUNDAMENTAL)	ESR MAX							
10.0 MHz TO 11.9 MHz	60 OHMS							
12.0 MHz TO 13.9 MHz	50 OHMS							
14.0 MHz TO 15.9 MHz	45 OHMS							
16.0 MHz TO 19.9 MHz	40 OHMS							
20.0 MHz TO 24.9 MHz	30 OHMS							
25.0 MHz TO 40.0 MHz	25 OHMS							
FREQUENCY RANGE (3rd OVERTONE)								
40.001 MHz TO 49.9 MHz	90 OHMS							
50.0 MHz TO 70.0 MHz	80 OHMS							



OUTLINE DRAWING



SOLDER REFLOW PROFILE

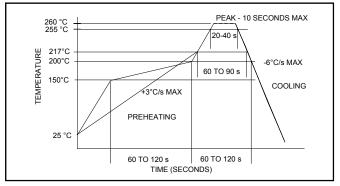
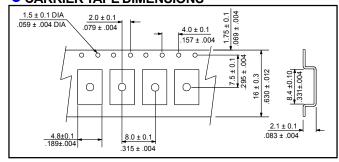


TABLE 2	
FREQUENCY RANGE	DRIVE LEVEL
12.00 MHz TO 15.9MHz	2.0 TO 500 μW
16.00 MHz TO 24.9MHz	2.0 TO 300 μW
25.00 MHz TO 31.9MHz	2.0 TO 100 μW
32.00 MHz TO 70.00 MHz	2.0 TO 300 μW

CARRIER TAPE DIMENSIONS



PACKAGING

250 mm REEL DIAMETER 16 mm TAPE WIDTH 8 mm PITCH

QUANTITY: 1000 PIECES PER REEL

PART NUMBERING SYSTEM

HOLDER TYPE		FREQUENCY		LOAD CAPACITANCE			MODE	-	TOLERANCE / STABILITY T	EXTENDED TEMPERATURE	TAPE AND REEL
H160A	-	IN MHz	-	12 TO 32 pF FOR PARALLEL S FOR SERIES	EL -	F 3OT	FUNDAMENTAL THIRD OVERTONE		(PPM/PPM) EXAMPLES: 2525, 2550	-	EXT

EXAMPLE: H160A-40.000-30-F-2525-EXT-TR

^{*} CONSULT FACTORY FOR TIGHTER STABILITY AND TOLERANCE